
S1930E/1932E

SLAB SCISSOR LIFTS



- Self-propelled electric micro scissor lifts
- Compact and nimble
- Drives through a standard doorway
- 0.81m wide model rated for outdoor use
- Easy to use and maintain



SLAB SCISSOR LIFTS

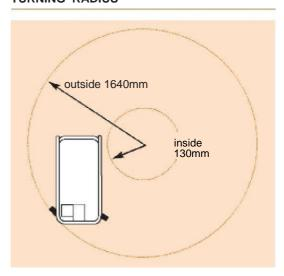
DIMENSIONS	S1930E	S1932E
Max. working height	7.6m	7.6m
Max. platform height (A)	5.6m	5.6m
Platform size (stowed)	0.64m x 1.56m	0.64 x 1.56m
Platform size (extended)	0.64m x 2.44m	0.64 x 2.44m
Deck extension length	0.88m	0.88m
Overall width (D)	0.76m	0.81m
Overall length (C)	1.85m	1.85m
Stowed height (B)	1.97m	1.97m
Wheelbase	1.37m	1.37m
Ground clearance (stowed)	63mm	63mm
Ground clearance (elevated)	19mm	19mm

PERFORMANCE		
Platform capacity (SWL)	227kg	227kg
Max. operating wind speed (1 person on platform)	12.5m/s	12.5m/s
Max. drive height	5.6m	5.6m
Max. drive speed (stowed)	3.2km/h	3.2km/h
Max. drive speed (elevated)	0.6km/h	0.6km/h
Raise/lower time	20/26 seconds	20/26 seconds
Gradeability	25%	25%
Inside turning radius	0.13m	0.13m
Outside turning radius	1.64m	1.64m
Tyres	305mm x 102mm non-marking solid rubber	
Controls	proportional	proportional
Drive system	2 wheel hydraulic	

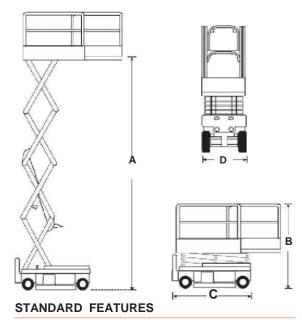
POWER	
Power source	4 x 6V 220 amp hour batteries
Charger	90 - 240V, 25 amp

WEIGHT		
Gross weight	1,525kg	1,600kg

TURNING RADIUS



S1930E/1932E



- Pothole protection system
- Non-marking tyres
- Proportional controls
- 0.8m extension deck
- Approved for outdoor use with one person on platform
- Swing -out service trays
- Horn \(\)
- Hour meter
- · Level sensor with drive/lift interlock
- CE approved
- Flashing amber beacon

OPTIONS

- Special paint colours
- Power to platform
- Dual lanyard anchorage point
- Mine specification
- Flame proofing



2/26 Redfern Street, Wetherill Park, NSW 2164, Australia t: +61 1300 900 700

e: sales.au@snorkellifts.com

PDF to Word

PDF to Word