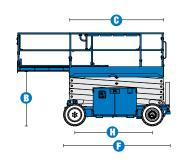
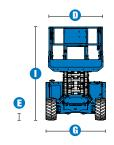
GS[™]-2669 RT, **GS**[™]-3369 RT, **GS**[™]-4069 RT



Specifications

MODELS	GS™-2669 RT		GS™-3369 RT		GS™-4069 RT	
MEASUREMENTS	US	Metric	US	Metric	US	Metric
Working height maximum*	32 ft	9.92 m	39 ft	11.96 m	46 ft	14.19 m
Platform height maximum	26 ft	7.92 m	32 ft 8 in	9.96 m	40 ft	12.19 m
Drive height	26 ft	7.92 m	32 ft 8 in	9.96 m	40 ft	12.19 m
Platform height - stowed	4 ft 10 in	1.47 m	4 ft 10 in	1.47 m	5 ft 5 in	1.65 m
Delatform length - outside	9 ft 2in	2.79 m	9 ft 2in	2.79 m	9 ft 2in	2.79 m
extended	14 ft 2 in	4.32 m	14 ft 2 in	4.32 m	14 ft 2 in	4.32 m
Slide-out platform extension deck	5 ft	1.52 m	5 ft	1.52 m	5 ft	1.52 m
Platform width - outside	5 ft 3 in	1.6 m	5 ft 3 in	1.6 m	5 ft 3 in	1.6 m
Toeboard height	6 in	0.15 m	6 in	0.15 m	6 in	0.15 m
🔁 Height - stowed	8 ft 6 in	2.59 m	8 ft 6 in	2.59 m	9 ft	2.74 m
rails lowered	6 ft 3.5 in	1.92 m	6 ft 3.5 in	1.92 m	6 ft 10 in	2.08 m
DLength - stowed	12 ft 4 in	3.76 m	12 ft 4 in	3.76 m	12 ft 4 in	3.76 m
platform extended	15 ft 9.5 in	4.81 m	15 ft 9.5 in	4.81 m	15 ft 9.5 in	4.81 m
(Width	5 ft 9 in	1.75 m	5 ft 9 in	1.75 m	5 ft 9 in	1.75 m
	7 ft 6 in	2.29 m	7 ft 6 in	2.29 m	7 ft 6 in	2.29 m
OGround clearance - center	9.5 in	0.24 m	9.5 in	0.24 m	9.5 in	0.24 m





PRODUCTIVITY						
Maximum platform occupancy***	4		4		3	
Lift capacity	1,500 lbs	680 kg	1,000 lbs	454 kg	800 lbs	363 kg
Extension deck capacity	300 lbs	136 kg	300 lbs	136 kg	300 lbs	136 kg
Drive speed - stowed	3.5 mph	5.6 km/h	3.5 mph	5.6 km/h	3.5 mph	5.6 km/h
Drive speed - raised	0.3 mph	0.5 km/h	0.3 mph	0.5 km/h	0.3 mph	0.5 km/h
Gradeability - stowed****	35%		30%		30%	
Maximum outrigger leveling:						
front to back	5.3°/4.2°					
side to side	11.7°					
Turning radius - inside	83 in	2.11 m	83 in	2.11 m	83 in	2.11 m
Turning radius - outside	181.2 in	4.6 m	181.2 in	4.6 m	181.2 in	4.6 m
Raise/lower speed	26/33 sec		42/28 sec		69/46 sec	
Controls	proportional					
Drive	four wheel		1			
Tires - rough terrain	12x26 in	30x66 cm	12x26 in	30x66 cm	12x26 in	30x66 cm

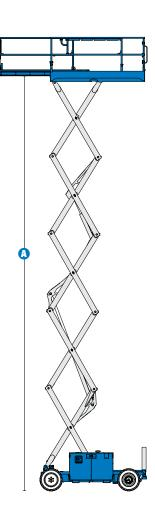
POWER								
Power source	Kubota D-1	Kubota D-1105 Diesel 24.8 hp						
Fuel tank capacity	10 gal	37.9 L	10 gal	37.9 L	10 gal	37.9 L		
Hydraulic system capacity	18 gal	68.1 L	18 gal	68.1 L	18 gal	68.1 L		

WEIGHT****						
	8,540 lbs	3,874 kg	8,940 lbs	4,055 kg	11,555 lbs	5,241 kg



- * The metric equivalent of working height adds 2 m to platform height. U.S. Adds 6 ft to platform height.
 **** CE/AUS markets: GS"-3369 and GS"-4069 are limited to 2 person platform occupancy when used outdoors.
 ***** Gradeability applies to driving on slopes. Gradeability may vary depending on the weight of options installed on machine. See operator's manual for details regarding slope ratings.

 ***** Weight varies depending on options and country standards.



^{*****} Weight varies depending on options and country standards.



SELF-PROPELLED SCISSOR LIFTS

GS[™]-2669 RT, GS[™]-3369 RT, GS[™]-4069 RT

Features

STANDARD FEATURES

MEASUREMENTS

GS™-2669 RT

- 32 ft (9.92 m) working height
- Up to 1,500 lb (680 kg) lift capacity

GS™-3369 RT

- 39 ft (11.96 m) working height
- Up to 1,000 lb (454 kg) lift capacity

GS™-4069 RT

- 46 ft (14.19 m) working height
- Up to 800 lb (363 kg) lift capacity

PRODUCTIVITY

- 110 x 63 in (2.79 x 1.6 m) steel frame platform with replaceable aluminum deck
- 5 ft (1.52 m) extension deck
- Automatic leveling hydraulic outriggers
- Folding guardrails
- · Proportional lift and drive
- · Full height swing gate
- 4WD
- · Front oscillating axle
- Positive traction control
- Four-wheel braking
- Swing-out engine tray
- Non-marking foam-filled rough terrain tires (eco fill)
- Tilt level sensor with audible alarm
- Descent alarm
- Horn
- Hour meter
- Dual flashing beacons
- Motion alarm
- Hydraulic oil cooler

POWER

Kubota Diesel 24.8 hp (18.5 kW)

OPTIONS & ACCESSORIES

PRODUCTIVITY

- Air line to platform
- Platform work lights

POWER OPTIONS

- Cold weather package
- 240 Volt power to platform



Genie Australia – Toll free number 1800 788 633

Brisbane (Head Office) 33 Kimberley Street Darra QLD 4076 **Sydney** 74 Glendenning Road Glendenning NSW 2761 **Melbourne** 374 Hammond Road Dandenong VIC 3175 Perth 126 Sheffield Road Welshpool WA 6106 Genie United States 18340 NE 76th Street P.O. Box 97030 Redmond, Washington 98-73-9730

Effective Date: November, 2011. Product specifications and prices are subject to change without notice or obligation. The photographs and/or drawings in this document are for illustrative purposes only. Refer to the appropriate Operator's Manual for instructions on the proper use of this equipment. Failure to follow the appropriate Operator's Manual when using our equipment or to otherwise act irresponsibly may result in serious injury or death. The only warranty applicable to our equipment is the standard written warranty applicable to the particular product and sale and we make no other warranty, express or implied. Products and services listed may be trademarks, service marks or trade-names of Terex Corporation, Genie Industries, Inc. and/or their subsidiaries in the U.S.A. and many other countries and all rights are reserved. Terex is a Registered Trademark of Terex Corporation in the U.S.A. and many other countries. Genie is a Registered Trademark of Genie Industries, Inc. in the U.S.A. and many other countries. Genie is a Terex Brand. © 2011 Terex Corporation.