Genie® Runabout™ Contractor



Specifications

MODELS	GRC™-12	
MEASUREMENTS	US	Metric
Working height*	18 ft	5.66 m
Platform height	12 ft	3.66 m
B Platform dimensions (length x width)		
Ext Platform dimensions - retracted	38 x 29.5 in	.97 x .75 m
Ext Platform dimensions - extended	55 x 29.5 in	1.4 x .75 m
Height - stowed	67 in	1.70 m
■ Length - stowed	4 ft 5.75 in	1.37 m
3 Width ANSI, CSA	2 ft 5.5 in	.75 m
CE, AUS	2 ft 7.5 in	.80 m
Ground clearance - center	2.5 in	.06 m

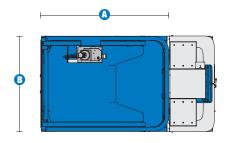
50 lbs 5 mph	227 kg 113 kg 4.0 km/h
5 mph	4.0 km/h
·p	
F	
5 mpn	0.8 km/h
0%	
ero	zero
ft 7 in	1.42 m
2 / 16 sec	12 / 16 sec
24V DC proportional	
0 x 3 x 8 in	25 x 8 x 20 cm
or fr 2	% t 7 in / 16 sec / DC proportional

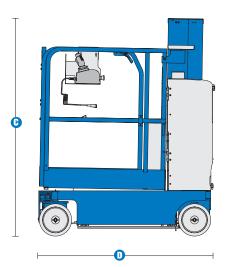
POWER			
Power source	24V (four 6V 225 Ah batteries)		
Hydraulic system capacity	2.2 gal	8.33 L	

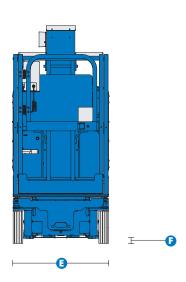
WEIGHT***		
ANSI, CSA	1,916 lbs	869 kg
CE, AUS	2,090 lbs	948 kg

STANDARDS COMPLIANCE

ANSI A92.6, CSA B354.2, CE Compliance, AS 1418.10







^{*} The metric equivalent of working height adds 2 m to platform height. U.S. adds 6 ft to platform height.

^{**} Gradeability applies to driving on slopes. See operator's manual for details regarding slope rating.

*** Weight will vary depending on options and/or country standards.

Genie® Runabout™ Contractor

Features

EASILY CONFIGURED TO MEET YOUR NEEDS

PLATFORM

 Steel platform and extension deck with swing gate

POWER

• 24V (four 6V 225 Ah batteries)

TIRE

• Non-marking solid tires

STANDARD FEATURES

MEASUREMENTS

GRC™-12

- 18 ft (5.66 m) working height
- 12 ft (3.66 m) platform height
- Up to 500 lb (227 kg) lift capacity

PRODUCTIVITY

- Steel platform and extension deck with swing gate
- Auxiliary platform lowering
- Low 15.5 in (.39 m) platform entry height
- Steel tube-in-tube mast system
- Compact base 29.5 x 53.75 in (.75 x 1.37 m)
- Ground clearance 2.5 inches (stowed)
- Fully proportional lift and drive controls
- · Battery charge indicator
- Onboard diagnostic system
- AC power to platform
- Work station trays
- Descent and tilt alarm
- Zero inside turning radius
- Dual wheel brakes
- Hydraulic brake release
- Pothole protection
- Hinged rear ABS covers for easy access to all major electrical and hydraulic components
- Tie down attachment points
- Overhead crane attachment point
- · Large forklift pockets access
- Non-marking solid tires

POWER

Automatic 25 amp battery charger



OPTIONS & ACCESSORIES

PRODUCTIVITY

- Dual flashing beacons
- Motion alarm
- Fluorescent tube caddy
- Automotive horn
- Wheel covers

POWER

- 800 watt inverter (120-230V AC/50-60 Hz)
- Maintenance-free batteries

Genie United States

18340 NE 76th Street P.O. Box 97030 Redmond, Washington 98073-9730

Telephone **+1 (425) 881-1800**Toll Free in USA/Canada **+1 (800) 536-1800**Fax +1 (425) 883-3475

Genie Europe

Millennium House Brunel Drive Newark NG24 2DE UK

Telephone **+44 (0)1476 584333** Fax +44 (0)1476 584334

Email: infoeurope@genieind.com

Distributed By:

Effective Date: January, 2009. Product specifications and prices are subject to change without notice or obligation. The photographs and/or drawings in this document are for illustrative purposes only. Refer to the appropriate Operator's Manual for instructions on the proper use of this equipment. Failure to follow the appropriate Operator's Manual when using our equipment or to otherwise act irresponsibly may result in serious injury or death. The only warranty applicable to our equipment is the standard written warranty applicable to the particular product and sale and we make no other warranty, express or implied. Products and services listed may be trademarks, service marks or trade-names of Terex Corporation, Genie Industries, Inc. and/or their subsidiaries in the U.S.A. and many other countries and all rights are reserved. Terex is a Registered Trademark of Terex Corporation in the U.S.A. and many other countries. Genie is a Terex Company. © 2009 Terex Corporation.